
Friedrich Floating Air[®] Series Ductless Split Systems

FreshAire IAQ READY





THE EXPERTS IN ROOM AIR CONDITIONING




FLEXIBLE, EASY-TO-INSTALL ZONED COMFORT SOLUTIONS FROM THE LEADER IN ROOM AIR CONDITIONING

Whether you're heating and cooling a single room or multiple rooms, you won't find quieter, more energy-efficient solutions than Friedrich ductless split systems. Choose from sleek wall-mounted models, ceiling cassettes that mount flush with the ceiling, and ducted units that install out of sight.

RESIDENTIAL APPLICATIONS

LIGHT COMMERCIAL APPLICATIONS









*Built-in Wi-Fi available on Floating Air[®] Premier and Pro wall-mounted models, and on Pro ceiling cassette models



ALL OF THE ADVANTAGES OF DUCTLESS SPLIT SYSTEMS AND FRIEDRICH DEPENDABILITY

Zero duct loss

According to the DOE, ducted systems lose an average of 25-40% in performance due to leaks, cracks or disconnections in ductwork.



No ductwork means that ductless systems do not experience duct loss, saving energy and money.

No dirty air ducts*

With a ductless system, there's no need to clean dirty air ducts that can harbor dust,

germs and allergens.

	_		
			T
			L
			L
Ľ			

Zone cooling flexibility

Independently condition up to five separate zones using only a single outdoor unit. Cool or heat only the zones that are in use. Set individual comfort levels for each zone.



FreshAire[®] IAQ ready

Easy-to-install FreshAire[®] IAQ accessories improve the health and quality of indoor air. **UVL1** light kit removes bacteria, viruses, mold and fungus from circulated air. **APWM1** air purification kills mold, bacteria and viruses, and effectively removes odors and VOCs.

Available built-in Wi-Fi

Control units with the FriedrichGo™ app. Easy to set up and use. Compatible with Amazon Alexa and Google Home.

Available on Floating Air® Premier and Pro wallmounted models, and on Pro ceiling cassette models.



Friedrich Precision Inverter® delivers exceptional energy efficiency and smooth performance

Precision Inverter technology varies the compressor, the outdoor and the indoor fan speeds, eliminating constant compressor start-ups/shutdowns that traditional systems require to maintain the set temperature.

Each system can adjust capacity and cooling output to provide only the amount of cooling needed at a given time. The result is optimal comfort with low energy costs.

THE ADVANTAGES OF INVERTER DUCTLESS SPLIT SYSTEMS

TRADITIONAL SYSTEM	INVERTER SYSTEM
At initial start up, a fixed capacity system slowly reaches the set temperature.	At initial start up, utilizes variable capacity to quickly reach the set temperature.
Complete shutdown once set temperature is achieved.	Reduces capacity as set temperature is achieved.
Temperature within the space rises until 2nd system start up.	Variable capacity
System works at full capacity to again reach set temperature.	maintains set temperature keeping space comfortable with reduced energy
System cycles on and off continually to maintain the set temperature.	consumption.

Soft start technology

Friedrich soft start technology starts the compressor with significantly reduced amperage at start up, saving energy versus compressors utilizing locked rotor amperage (LRA).



THE EASIEST DUCTLESS TO INSTALL, CLEAN & SERVICE

FLOATING AIR® PREMIER AND PRO SERIES

The Problem

On typical ductless indoor units, accessing the indoor coils is extremely difficult and takes so much time that a thorough cleaning may be next to impossible.

Access to piping, wire terminal blocks, the fan and fan components is also a challenge.

40% FASTER* DINSTALL 7.2 0 0.0 0

The Solution:

Friedrich **FastPro**[®] was designed with the HVAC technician in mind. In a few easy steps that can be performed in minutes, the entire blower wheel assembly can be removed for easier, faster cleaning and service.

Also, you'll have easy access to the terminal blocks. FastPro will save you hours on the job site.





*Faster than similar installation, cleaning and service performed on standard ductless wall-mounted units.

IN A FEW EASY STEPS

You can access the blower wheel assembly and slide it out for full access to the indoor coil







Back out electrical panel screws

Remove electrical access panels (2)

Lock the access panel



Unplug the wire harness

Remove screws then slide out the blower wheel assembly

Complete access to the coils for easy cleaning

FASTER INSTALLATION, EASIER SERVICE AND OPTIMAL PERFORMANCE

- Alignment arrows on the Friedrich wall bracket help you mark and drill the hole in the wall accurately, and with total confidence
- Easy-to-remove modular drain pan assembly
- Quick access to tangential blower and motor makes repairs easier
- Clear access to piping

- Built-in Wi-Fi on *Premier* and *Pro* wall-mounted and cassette models
- Easy access to the wire terminal blocks
- Included kickstand tilts unit away from the wall providing ample space for your hands to work
- Onboard error codes help to ensure trouble-free operation
- Diamonblue Advanced Corrosion
 Protection®
- Auto clean
- Washable air filters



THE CONTRACTOR'S CHOICE FOR DUCTLESS

Friedrich has three exceptional lines of ductless with unique features for easy installation. For contractors, this means less time on the job, and the opportunity to provide your customer with maintenance agreements on equipment that is cleaning and service friendly.

Home or away, you're in control with the *FriedrichGo*[™] app.

Integrated Wi-Fi control from your smartphone. Also compatible with Amazon Alexa and Google Home. Power your unit on and off, change temperature, system mode, and adjust fan speeds no matter where you are.



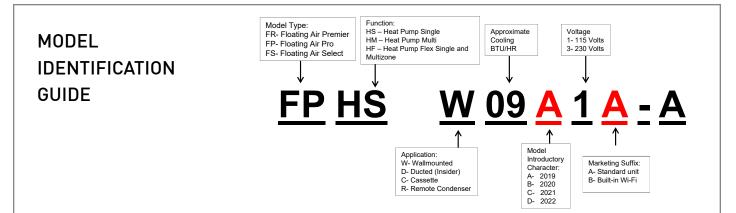
FLOATING AIR [®] PREMIER SINGLE ZONE Wall-mounted	 Highest efficiencies FastPro[®] design for fast installation, cleaning and service Control with the FriedrichGo[™] app FreshAire[®] IAQ ready Extended operating ranges, heating and cooling
FLOATING AIR® PRO SINGLE ZONE AND MULTI ZONE Wall-mounted Ceiling Cassettes The Insider® Concealed Ducted Units	 Excellent efficiencies FastPro[®] design for fast installation, cleaning and service Control with the <i>FriedrichGo</i>[™] app FreshAire[®] IAQ ready Extended operating ranges, heating and cooling 115V wall-mounted heat pumps
FLOATING AIR® SELECT SINGLE ZONE Wall-mounted	 18.0 SEER Moderate pricing Exceptional value FreshAire[®] IAQ ready 115V wall-mounted heat pumps

FEATURE COMPARISON

A feature-by-feature comparision to help you select the best ductless system for your application.

SYSTEM TYPE	WALL-MOUNTED			CASS	ETTE	CONCEALE	D DUCTED	
Zones		SINGLE ZONE MULTI ZO		MULTI ZONE	SINGLE ZONE MULTI ZOI		E SINGLE ZONE MULTI ZONE	
Floating Air [®] Series	Premier	Pro	Select	Pro	Pro	Pro	Pro The Insider®	Pro The Insider®
Installation	Wall	Wall	Wall	Wall	Ceiling	Ceiling	Concealed	Concealed
<i>FastPro</i> [®] Design	✓	√ 0	_	\checkmark	_	_	_	_
Heat pump	✓	✓	✓	\checkmark	✓	\checkmark	✓	\checkmark
115 volt models	_	✓	\checkmark	_	_		_	_
SEER	Up to 28.0	Up to 23.3	Up to 18.0	Up to 22.0	Up to 19.0	Up to 22.0	Up to 17.6	Up to 21.0
Low ambient cooling operation	0° F	5° F	0° F	5° F	5° F	14° F	5° F	-4° F
Low ambient heating operation	-13° F	-4° F 0	-4° F 0	-13° F ©	-4° F	-13° F 🛛	-4° F	-13° F 🛛
Inverter driven compressor	✓	✓	\checkmark	\checkmark	✓	\checkmark	✓	\checkmark
Built-in Wi-Fi models, FriedrichGo ™ app	✓	✓	_	\checkmark	✓	\checkmark	_	_
Google Home/Amazon Alexa compatible	✓	✓	_	\checkmark	✓	\checkmark	_	_
FreshAire® IAQ ready	✓	✓	\checkmark	\checkmark	_		_	_
Auto changeover	✓	✓	✓	_	✓	_	✓	_
24- Hr. Programmable timer	✓	✓	✓	\checkmark	✓	\checkmark	✓	\checkmark
Remote control	✓	✓	\checkmark	\checkmark	✓	\checkmark	_	_
Wall controller option	✓	✓	\checkmark	\checkmark	✓	\checkmark	Included	Included
7-Day Programmability	_	_	_	_	_	_	✓	\checkmark
(with wall control)	✓	√*	✓	\checkmark	✓	\checkmark	✓	\checkmark
Auto restart	✓	✓	✓	\checkmark	✓	\checkmark	✓	\checkmark
Surge cool/heat	✓	✓	\checkmark	\checkmark	✓	\checkmark	✓	\checkmark
Dry mode	✓	✓	\checkmark	√	✓	\checkmark	✓	\checkmark
Auto Clean	✓	✓	✓	√	✓	\checkmark	✓	\checkmark
Advanced Corrosion Protection	✓	✓	✓	√	✓	\checkmark	✓	\checkmark
4-way auto swing	✓	✓	2-way 🛛	✓	✓	✓	_	_
Washable air filters	✓	✓	✓	\checkmark	✓	\checkmark	✓	\checkmark

● Feature not available on FPHSW36A3C. ④ (9K/12K/18K -4°F) (18K/24K -13°F) ● 42K operates as low as 4°F ● 2-way auto (up/down)



PREMIER SERIES

SINGLE ZONE | WALL-MOUNTED HEAT PUMPS

Top cooling and heating performance in extreme climates. 28.0 SEER - our highest efficiency ductless.

FastPro® DESIGN



Built-in Wi-Fi for control anytime, anywhere

- ✓ Easy to use FriedrichGo[™] app
- Create customizable, 7-day schedules
- Control with smartphone
- Compatible with Amazon Alexa and Google Home





WIRELESS REMOTE WITH THE ABILITY TO CHANGE TO A COOL-ONLY REMOTE



Features for comfort and convenience

- Precision Inverter[®] technology (variable speed compressor)
- Fast Pro[®] design for the fastest access for maintenance of any wallmounted ductless system
- Soft start compressor
- BLDC motor
- Our highest efficiencies for the lowest operating cost
- DiamonBlue Advanced Corrosion Protection[®]
- Auto Clean indoor coil
- Cooling/Heating/Fan/Auto mode
- Surge Cool/Heat
- Natural air flow
- Ultra quiet operation
- Sleep mode
- Auto restart
- Auto changeover
- 24-hour on/off timer
- ENERGY STAR[®] qualified model
- Hidden display (only visible during operation)

- Low ambient operation down to 0°F (Cooling mode)
- Low ambient operation down to -13°F (Heating mode)
- Low temperature compressor startup protection











SINGLE ZONE | WALL-MOUNTED HEAT PUMPS

The contractor's line with features that make installation and service faster and easier. Two 115v models available in 9,000 and 12,000 BTU capacity.

FastPro® DESIGN



Built-in Wi-Fi for control anytime, anywhere

- ✓ Easy to use FriedrichGo[™] app
- Create customizable, 7-day schedules
- Control with smartphone
- Compatible with Amazon Alexa and Google Home





WIRELESS REMOTE WITH THE ABILITY TO CHANGE TO A COOL-ONLY REMOTE



Features for comfort and convenience

- Precision Inverter[®] technology (variable speed compressor)
- Fast Pro[®] design for the fastest access for maintenance of any wallmounted ductless system
- Soft start compressor
- BLDC motor
- Auto Clean indoor coil
- Cooling/Heating/Fan/Auto mode
- LCD remote
- Surge Cool/Heat
- Tangential fan for optimum air flow
- DiamonBlue Advanced Corrosion Protection[®]
- Ultra quiet operation
- Sleep mode
- Auto restart
- Auto changeover
- 24-hour on/off timer
- ENERGY STAR[®] qualified models
- Easy-to-read temperature display

- Low ambient operation down to 5°F (Cooling mode)
- Low ambient operation down to -4°F (Heating mode)
- Low temperature compressor startup protection









SINGLE ZONE | WALL-MOUNTED HEAT PUMPS

The contractor's line with features that make installation and service faster and easier. Exceptional efficiency and dependable performance.

FastPro® DESIGN







WIRELESS REMOTE WITH THE ABILITY TO CHANGE TO A COOL-ONLY REMOTE



Features for comfort and convenience

- Precision Inverter[®] technology (variable speed compressor)
- Fast Pro[®] design for the fastest access for maintenance of any wallmounted ductless. Feature not on model FPHSW36A3C
- Soft start compressor
- BLDC motor
- Auto Clean indoor coil
- Cooling/Heating/Fan/Auto mode
- LCD remote
- Surge Cool/Heat
- Tangential fan for optimum air flow
- Ultra quiet operation
- 🝠 Sleep mode
- Auto restart
- Auto changeover
- 24-hour on/off timer
- ENERGY STAR[®] qualified model
- · Easy-to-read temperature display

- Low ambient operation down to 5°F (Cooling mode)
- Low ambient operation down to -4°F (Heating mode)
- Low temperature compressor startup protection









SINGLE ZONE | CEILING CASSETTE HEAT PUMPS

Compact cassette units install in a drop ceiling and mount flush to the ceiling for a clean look and efficient installation.





Built-in Wi-Fi for control anytime, anywhere

- ✓ Easy to use FriedrichGo[™] app
- Create customizable, 7-day schedules
- Control with smartphone
- Compatible with Amazon Alexa and Google Home



WIRELESS REMOTE



Features for comfort and convenience

- Ø 24-hour on/off timer
- Precision Inverter[®] technology (variable speed compressor)

WORKS WITH

amazon alexa

works with Hey Google

- Soft start compressor
- Natural air flow
- 4-way cooling
- Surge Cool/Heat
- Cooling/Heating/Fan mode
- Dry mode
- Sleep mode
- Independent vane control
- 3 fan speeds
- Ultra-quiet turbo fan
- Evaporator frost control
- Auto restart
- Auto changeover
- Clean, modern look
- Flexible installation
- ENERGY STAR[®] qualified models
- Precise air distribution

NOTE:

Cassette grilles are sold separately. See accessories page.

- Built-in low ambient, down to 5°F on 9k/12k/18k models, down to -4°F on 24k/36k models (Cooling mode)
- Low ambient operation down to -4°F (Heating mode)







SINGLE ZONE | THE INSIDER® CONCEALED DUCTED HEAT PUMPS


Indoor unit is installed in the ceiling or furr down, totally concealed, for unobtrusive installation.

Features

- J Precision Inverter® technology (variable speed compressor)
- Soft start compressor
- BLDC motor
- Cooling/Heating/Fan mode
- Dry mode
- 3 fan speeds
- Auto restart
- Auto changeover
- · DiamonGold Advanced Corrosion **Protection**®
- · Control lock function on controller
- External Static Pressure Range 0-.40

- · Built-in low ambient, down to 5°F on 9k/12k/18k models, down to -4°F on 24k/36k models (Cooling mode)
- · Low ambient operation down to -4°F (Heating mode)







WIRED WALL CONTROLLER











FLOATING AIR® PREMIER WALL-MOUNTED HEAT PUMPS

PERFORMANCE RATINGS		Single Zone - Wall-M	ounted - Heat Pumps
SYSTEM MODEL NO.		FRHW093A	FRHW123A
INDOOR MODELS		FRHSW09A3B	FRHSW12A3B
		FRHSR09A3A	FRHSR12A3A
		FRHSRU9A3A	FRHSRIZAJA
	Di	0000	10000
CAPACITY COOLING (RATED)	Btu	9000	12000
	Btu	3600-10000	4000-13500
CAPACITY HEATING @47°F (RATED)	Btu	10500	13000
CAPACITY HEATING @17°F (RATED)	Btu	6500	8000
CAPACITY HEATING (MIN~MAX)	Btu	3600-10500	4000-14000
SENSIBLE HEAT RATIO		76%	77%
HSPF/HSPF2		12.5/10.0	12.0/10.5
SEER/SEER2		28.0/27.5	25.0/24.5
EER		16.1	15.4
ENERGY STAR		YES	YES
MOISTURE REMOVAL	Pts/h	1.9	2.5
AIRFLOW (QUIET, LOW, MED, HIGH)	CFM	416/384/355/279	598/536/446/345
SOUND RATING - INDOOR	dB-A	39/34/31	45/41/39
SOUND RATING - OUTDOOR	dB-A	55	55
OPERATING RANGE (COOLING)	°F	0°-115°	0°-115°
OPERATING RANGE (HEATING)	°F	-13°-75°	-13°-75°
EST. YEARLY OPERATING COST	\$	50	70
ELECTRICAL DATA			
POWER SOURCE	V-Hz-Phase	230/208-60-1	230/208-60-1
MINIMUM AMPACITY	A	10A	12A
COOLING WATTS	W	559	779
COOLING AMPS		2.3	4.6
HEATING WATTS	W	905	856
HEATING AMPS		3.4	4.8
MAX. TD FUSE/BREAKER	Α	15A	15A
POWER AND COMMUNICATION CABLE	No. x AWG	4 x 14AWG	4 x 14AWG
REFRIGERATION SYSTEM			
REFRIGERANT		R410a	R410a
COMPRESSOR TYPE		Rotary	Rotary
CONNECTIONS		Flare	Flare
LIQUID LINE O.D.	in	1/4	1/4
SUCTION LINE O.D.	in	3/8	3/8
FACTORY PRECHARGE	ft	25	25
REFRIGERANT CHARGE	OZ	38.8	45.9
MIN./MAX. LINE LENGTH	ft	10-66	10-66
MAX. HEIGHT DIFFERENCE	ft	33	33
DIMENSIONS & WEIGHT			
INDOOR UNIT			
WXHXD	in	33 7/8 x 11 1/8 x 8 1/2	38 ¹ /8 X 13 ¹ /8 X 10
NET WEIGHT	lbs	22	28.5
SHIPPING WEIGHT	lbs	26.5	34
OUTDOOR UNIT		20.0	
WXHXD	in	31 ⁷ /8 x 23 x 11	31 ⁷ /8 x 23 x 11
NET WEIGHT	lbs	75	84
SHIPPING WEIGHT	lbs	81.5	92.5
TOTAL NET WEIGHT	lbs	97	112.5
TOTAL SHIPPING WEIGHT	lbs	108	112.5
I UTAL SHIFFING WEIGHT	ເມຣ	100	120.0

Your energy costs will depend on your utility rates and use. The estimated energy cost is based on a electricity cost of \$.13 per kWh. For more information, visit -www.ftc.gov/energy. Due to continuing research in new

energy-saving technology, specifications are subject to change without notice.



FLOATING AIR® PRO WALL-MOUNTED HEAT PUMPS

PERFORMANCE RATINGS		Single Zone - 11	5 Volt Heat Pumps	Single Zone - 230/2	208 Volt Heat Pumps
SYSTEM MODEL NO.		FPHW091A	FPHW121A	FPHW093A	FPHW123A
INDOOR MODEL		FPHSW09A1B	FPHSW12A1B	FPHFW09A3B	FPHFW12A3B
OUTDOOR MODEL		FPHSR09A1A	FPHSR12A1A	FPHSR09A3A	FPHSR12A3A
SPECIFICATIONS					1
CAPACITY COOLING (RATED)	Btu	9000	12000	9000	12000
CAPACITY COOLING MIN - MAX	Btu	3600-10000	4000-13500	3600-10000	4000-13500
CAPACITY HEATING (RATED) @ 47°F	Btu	9500	13000	9500	13000
CAPACITY HEATING (RATED) @ 17°F	Btu	5000	7500	5000	7500
CAPACITY HEATING MIN - MAX	Btu	3600-10500	4000-14000	3600-10500	4000-14000
SENSIBLE HEAT RATIO		76%	77%	76%	77%
COP		3.56	3.46	3.88	3.42
HSPF/HSPF2		10.0/8.5	10.5/9.0	10.7/8.5	10.5/9.0
SEER/SEER2		19.5/18.5	22.0/21.7	22.5/22.0	22.0/21.0
EER		12.8	12.5	13.7	12.5
ENERGY STAR		YES	YES	YES	YES
MOISTURE REMOVAL	Pts/h	1.9	2.5	1.9	2.5
AIRFLOW (HIGH/MED/LOW/QUIET)	CFM	424/382/323/247	424/382/323/247	424/382/323/247	424/382/323/247
SOUND RATING - INDOOR (HIGH/MED/LOW/QUIET)	dB-A	39/32/29/26	39/32/29/26	39/32/29/26	39/32/29/26
SOUND RATING - OUTDOOR	dB-A	53	53	53	53
OPERATING RANGE (HEATING)	°F	(-4° – 75°)	(-4° – 75°)	(-4° – 75°)	(-4° – 75°)
OPERATING RANGE (COOLING)	۰F	(5° – 115°)	(5° – 115°)	(5° – 115°)	(5° – 115°)
EST. YEARLY OPERATING COST	U.S. \$	\$61	\$72	\$53	\$83
ELECTRICAL DATA	0.0. 0	ψοτ	<i><i>ψτ²</i></i>	400	\$60
POWER SOURCE	V-Hz-Phase	115-60-1	115-60-1	230/208-60-1	230/208-60-1
MIN. AMPACITY	A	13.5	16.5	10	10
COOLING WATTS	W	700	950	655	960
COOLING AMPS		6.3	8.3	2.9	4.3
HEATING WATTS	w	780	1100	720	1110
HEATING AMPS		7.0	9.7	3.1	5.0
MAX. TD FUSE/BREAKER	A	20	25	15	15
POWER AND COMMUNICATION CABLE	No. x AWG	4 x 14AWG	4 x 14AWG	4 x 14AWG	4 x 14AWG
REFRIGERATION SYSTEM	110. x71110	4 / 14/110	4 / 14/ (110	4 / 14/010	4 / 14/110
REFRIGERANT		R410a	R410a	R410a	R410a
COMPRESSOR TYPE		Rotary	Rotary	Rotary	Rotary
CONNECTIONS		Flare	Flare	Flare	Flare
LIQUID LINE O.D.	in	1/4	1/4	1/4	1/4
SUCTION LINE 0.D.	in	3/8	3/8	3/8	3/8
REFRIGERANT CHARGE	0Z.	33.5	40.9	33.5	40.9
FACTORY PRECHARGE	62. ft.	25	25	25	25
MIN. / MAX. LINE LENGTH	ft	9.8-50	9.8-50	9.8-50	9.8-50
MAX. HEIGHT DIFFERENCE	ft	33	33	33	33
DIMENSIONS & WEIGHT	п	55		35	
INDOOR UNIT					
	in	22.7/ov.11	¹ /8 x 8 ¹ /2	22.7/0 x 11	¹ /8 x 8 ¹ /2
W x H x D NET WEIGHT	in lbs	20	20	20	20
SHIPPING WEIGHT	lbs	20	20	20	20
	ເມຣ	24.20	24.20	24.20	24.20
	:	20 1/0× 10 × 0 1/0	21 7/0 x 22 x 11	20 1/0 x 10 x 0 1/0	21 7/0 - 22 - 11
W x H x D	in	28 ¹ /8 x 19 x 9 ¹ /2	31 ⁷ /8 x 23 x 11	28 ¹ /8 x 19 x 9 ¹ /2	31 ⁷ /8 x 23 x 11
	lbs	65	78	59.5	72.5
SHIPPING WEIGHT	lbs	68 85	82.5 98	65 79.5	79 92.5
TOTAL NET WEIGHT	lbs				

Due to continuing research in new energy-saving technology, specifications are subject to change without notice. Your energy costs will depend on your utility rates and use. The estimated energy cost is based on a electricity cost of \$.13 per kWh. For more information, visit -www.ftc.gov/energy.







FLOATING AIR® PRO WALL-MOUNTED HEAT PUMPS

PERFORMANCE RATINGS		Single Zor	ne - Wall-mounted - H	leat Pumps
SYSTEM MODEL NO.		FPHW183A	FPHW243A	FPHW363B
INDOOR MODEL		FPHFW18A3B	FPHFW24A3B	FPHSW36A3C
OUTDOOR MODEL		FPHSR18A3A	FPHSR24A3A	FPHSR36A3B
SPECIFICATIONS				
CAPACITY COOLING (RATED)	Btu	18000	23400	35000
CAPACITY COOLING MIN - MAX	Btu	6500-19500	8000-26500	12000-38000
CAPACITY HEATING (RATED) @ 47°F	Btu	19000	26000	35000
CAPACITY HEATING (RATED) @ 17°F	Btu	11600	14500	15000
CAPACITY HEATING MIN - MAX	Btu	6500-20000	8000-26500	12000-38000
SENSIBLE HEAT RATIO		80%	76%	79%
СОР		3.40	3.05	3.05
HSPF/HSPF2		11.6/8.6	10.5/8.6	8.8/7.5
SEER/SEER2		23.3/22.5	21.0/20.5	16.4/16.5
EER		13.0	12.5	8.3
ENERGY STAR		YES	YES	
MOISTURE REMOVAL	Pts/h	3.2	5.1	6.8
AIRFLOW (HIGH/MED/LOW/QUIET)	CFM	618/565/482/382	735/665/559/441	1030/824/706/588
SOUND RATING - INDOOR (HIGH/MED/LOW/QUIET)	dB-A	45/41/37/34	47/42/36/33	50/45/40/38
SOUND RATING - OUTDOOR	dB-A	55	58	60
OPERATING RANGE (HEATING)	°F		-4° - 75°	-4° - 75°
OPERATING RANGE (COOLING)	°F	5° – 115°	5° – 115°	5° – 115°
EST. YEARLY OPERATING COST	U.S. \$	\$124	\$169	\$290
ELECTRICAL DATA	0.5. ψ	Ψ124	\$107	μ270
POWER SOURCE	V-Hz-Phase	230/208-60-1	230/208-60-1	230/208-60-1
MIN. AMPACITY	A	15	20	30
COOLING WATTS	X	1385	1880	4186
COOLING AMPS	••	6.3	8.3	18.5
HEATING WATTS	W	1638	2500	3459
HEATING AMPS	**	7.2	11.1	16
MAX. TD FUSE/BREAKER	A	20	30	35
POWER AND COMMUNICATION CABLE	No.x AWG	4 x 14AWG	4 x 14AWG	4 x 14AWG
REFRIGERATION SYSTEM	NU.X AWO	4 % 14AWO	4 1 14400	4 X 14AWO
REFRIGERANT		R410a	R410a	R410a
COMPRESSOR TYPE		Rotary	Rotary	Rotary
CONNECTIONS		Flare	Flare	Flare
LIQUID LINE 0.D.	in	1/4	³ /8	³ /8
SUCTION LINE 0.D.	in in	1/2	5/8	5/8
REFRIGERANT CHARGE		54.7	66.3	81.2
FACTORY PRECHARGE	0Z.	25	25	25
MIN. / MAX. LINE LENGTH	ft. ft	10-66	10-66	10-66
MAX. HEIGHT DIFFERENCE		33	33	33
DIMENSIONS & WEIGHT	ft	33	33	33
INDOOR UNIT	:-	(E 1/o 1	2.1/210	50 ⁵ /8 X 13 ⁵ /8 X 10 ¹
W x H x D	in		3 ¹ /8 x 10	
	lbs	33	33	40
	lbs	38.5	38.5	48
OUTDOOR UNIT		007/0 0F1/- 401/	0/7/0 011/ 4/2/	0176 0116 4:00
WxHxD	in	33 ⁷ /8 x 25 ¹ /2 x 12 ¹ /8	34 ⁷ /8 x 31 ¹ /4 x 14 ³ /8	34 ⁷ /8 x 31 ¹ /4 x 14 ³ /
NET WEIGHT	lbs	99	123.5	141
SHIPPING WEIGHT	lbs	108	141	152
TOTAL NET WEIGHT	lbs	132	156.5	181
TOTAL SHIPPING WEIGHT	lbs	146.5	179.5	200

Your energy costs will depend on your utility rates and use. The estimated energy cost is based on a electricity cost of \$.13 per kWh. For more information, visit -www.ftc.gov/energy. Due to continuing research in new energy-saving technology, specifications are subject to change without notice.







DUCTLESS SPECIFICATIONS

FLOATING AIR® PRO CASSETTE HEAT PUMPS

PERFORMANCE RATINGS				Single Zone - Cass	ette - Heat Pumps	1
SYSTEM MODEL NO.		FPHC093A	FPHC123A	FPHC183A	FPHC243A	FPHC363A
INDOOR MODEL		FPHFC09A3B	FPHFC12A3B	FPHFC18A3B	FPHFC24A3B	FPHSC36A3B
OUTDOOR MODEL		FPHFR09A3A	FPHFR12A3A	FPHFR18A3A	FPHFR24A3A	FPHFR36A3A
SPECIFICATIONS						
CAPACITY COOLING (RATED)	Btu	9000	12000	18000	24000	36000
CAPACITY COOLING (MIN~MAX)	Btu	4850-11600	5800-13100	4200-21000	8600-25200	15000-42600
CAPACITY HEATING @47°F (RATED)	Btu	10000	12000	19000	24000	36000
CAPACITY HEATING @17º F (RATED)	Btu	6000	7000	11000	19600	27200
CAPACITY HEATING (MIN~MAX)	Btu	4340-12280	4400-14400	5600-24000	7600-28400	15000-42600
SENSIBLE HEAT RATIO		76%	77%	76%	76%	79%
COP (@47°F)		4.13	3.80	3.91	3.61	3.31
HSPF/HSPF2		10.0/10.0	11.5/9.5	11.0/10.0	10.0/10.0	10.5/9.8
SEER/SEER2		22.0/20.5	23.0/20.5	22.0/20.5	19.0/18.5	19.5/18.0
EER		12.85	12.5	12.65	12.5	10.65
ENERGY STAR *		YES	YES	YES	YES	_
MOISTURE REMOVAL	Pts/h	2.0	3.0	1.9	5.1	7.61
AIRFLOW (LOW, MED, HIGH)	CFM	309/274/232	324/294/235	588/500/394	647/530/400	941/794/676
SOUND RATING - INDOOR H/M/L	dB(A)	39/32/29	42/37/33	39/32/29	44/40/38	49/43/39
SOUND RATING - OUTDOOR	dB(A)	52	54	68	54	61
OPERATING RANGE (COOLING)	°FDB	5-118	5-118	5-118	5-118	5-118
OPERATING RANGE (HEATING)	°FWB	-4-75	-4-75	-4-75	-4-75	-4-75
EST. YEARLY OPERATING COST	FWB \$	59	83	119	167	244
ELECTRICAL DATA	Ψ	57	00	117	107	244
POWER SOURCE	V	230/208-60-1	230/208-60-1	230/208-60-1	230/208-60-1	230/208-60-1
	A	230,200 00 1	230,200,001	23	23	230,200 00 1
COOLING WATTS		700	960	1420	1920	3380
COOLING AMPS		3.6	4.3	6.5	8.6	14.6
HEATING AMPS		3.5	4.0	6.3	8.6	14.0
MAX. TD FUSE/BREAKER	Α	15	20	20	35	45
POWER AND COMMUNICATION CABLE No. x AV		4 x 14AWG	4 x 14AWG	4 x 14AWG	4 x 14AWG	4 x 14AWG
REFRIGERATION SYSTEM		4 / 14/110	4 / 14/110	4 / 14/110	4 / 14/110	4 / 14/110
REFRIGERANT		R410a	R410a	R410a	R410a	R410a
COMPRESSOR TYPE		Rotary	Rotary	Rotary	Rotary	Rotary
CONNECTIONS		Flare	Flare	Flare	Flare	Flare
LIQUID LINE 0.D.	in	1/4	1/4	1/4	3/8	3/8
SUCTION LINE 0.D.	in	3/8	3/8	1/2	5/8	3/4
FACTORY PRECHARGE	ft	25	25	25	25	25
REFRIGERANT CHARGE	0Z	33.5	45.9	56.5	75	111
MIN./MAX. LINE LENGTH	ft	10-82	10-82	10-98	10-164	10-164
MAX. HEIGHT DIFFERENCE	ft	33	49	69	98	98
DIMENSIONS & WEIGHT					,,,	,,,
WXHXD	in	22 1/2 x 8 1/2 x 22 1/2	22 1/2 x 8 1/2 x 22 1/2	33 1/8 x 9 3/4 x 33 1/8	33 1/8 x 9 3/4 x 33 1/8	33 1/8 x 11 3/4 x 33 1/
NET WEIGHT	lbs	32	39.7	56	59.5	70.5
SHIPPING WEIGHT	lbs	38.5	46.3	76	79.5	90.4
INDOOR UNIT GRILLE** W X H X D	in	24 1/2 x 24 1/2 x 10	24 1/2 x 24 1/2 x 10	35 7/8 x 35 7/8 x 13 1/2	35 7/8 x 35 7/8 x 13 1/2	35 7/8 x 35 7/8 x 13 1
INDOOR UNIT GRILLE** NET WEIGHT	lbs	13.2	13.2	22.0	22.0	22.0
INDOOR GRILLE PART NUMBER			0912		FPCG182436	1
OUTDOOR UNIT				1		
WXHXD	in	37 x 25 x 16 1/2	37 x 25 x 16 1/2	39 x 17 3/4 x 28 3/4	43 x 36 1/4 x 18 1/8	43 x 36 1/4 x 18 1/8
NET WEIGHT	lbs	75	75	108	155	192
SHIPPING WEIGHT	lbs	85	82	117	166	215
TOTAL NET WEIGHT	lbs	107	108	164	214.5	262.5
					L. T. V	-02.0

Your operating costs will depend on your utility rates and use. The estimated operating cost is based on a electricity cost of \$.13 per kWh. For more information, visit www.ftc.gov/energy. *System meets ENERGY STAR[®] published minimums. **Models require grille. Sold separately.





DUCTLESS SPECIFICATIONS

FLOATING AIR[®] PRO THE INSIDER[®] CONCEALED DUCTED HEAT PUMPS

PERFORMANCE RATINGS			Single Zone - The	Insider [®] Concealed D	ucted - Heat Pumps	
SYSTEM MODEL NO.		FPHD093	FPHD123	FPHD183	FPHD243	FPHD363
INDOOR MODEL				FPHFD18A3A	FPHFD24A3A	
OUTDOOR MODEL		FPHFD09A3A	FPHFD12A3A	FPHFD18A3A FPHFR18A3A		FPHSD36A3A FPHFR36A3A
		FPHFR09A3A	FPHFR12A3A	FPHERI8A3A	FPHFR24A3A	FPHFR36A3A
		0000	10000	10000	0/000	0/000
	Btu	9000	12000	18000	24000	36000
	Btu	4850-11600	5800-13100	4200-21000	8600-25200	12500-37300
CAPACITY HEATING [@] 47 ⁰ F (RATED)	Btu	11000	12000	18000	28000	36000
CAPACITY HEATING @17°F (RATED)	Btu	6000	6600	12000	19200	26000
CAPACITY HEATING (MIN~MAX)	Btu	4340-12280	4400-14400	5600-24000	7600-28400	15000-39800
SENSIBLE HEAT RATIO		76%	76%	76%	76%	76%
SEER/SEER2		22.0/20.5	23.0/20.5	22.0/20.5	19.0/18.5	19.5/18.0
EER		12.00	11.00	11.40	10.45	10.90
COP (@47°F)	•	3.2	3.2	3.3	3.61	3.01
HSPF/HSPF2		10.0/9.6	10.0/9.0	10.0/9.5	11.0/9.5	9.5/9.5
ENERGY STAR		YES	_	_	_	_
MOISTURE REMOVAL	Pts/h	2.0	3.0	5.0	1.9	7.61
AIRFLOW (LOW, MED, HIGH)	CFM	309/259/208	324/285/235	529/441/371	706/588/500	883/735/617
SOUND RATING - INDOOR H/M/L	dB(A)	35/33/32	36/34/33	38/37/36	42/38/36	43/40/38
SOUND RATING - OUTDOOR	dB(A)	52	54	68	54	61
OPERATING RANGE (COOLING)	°F	5-118	5-118	5-118	5-118	5-118
OPERATING RANGE (HEATING)	°F	-4-75	-4-75	-4-75	-4-75	-4-75
EST. YEARLY OPERATING COST	\$	63	83	122	176	376
ELECTRICAL DATA						
POWER SOURCE		230/208-60-1	230/208-60-1	230/208-60-1	230/208-60-1	230/208-60-1
MINIMUM AMPACITY	А	23.0	23.0	23.0	23.0	21.0
COOLING WATTS	W	750	1091	1670	2200	3300
COOLING AMPS		3.7	4.8	7.6	10.3	14.35
HEATING AMPS		3.2	4.8	7.3	8.7	15.2
MAX. TD FUSE/BREAKER	А	15	20	20	35	45
POWER AND COMMUNICATION CABLE	No. x AWG	4 x 14AWG	4 x 14AWG	4 x 14AWG	4 x 14AWG	4 x 14AWG
REFRIGERATION SYSTEM				~		
REFRIGERANT		R410a	R410a	R410a	R410a	R410a
COMPRESSOR TYPE		Rotary	Rotary	Rotary	Rotary	Rotary
CONNECTIONS		Flare	Flare	Flare	Flare	Flare
LIQUID LINE O.D.	in	1/4	1/4	1/4	3/8	3/8
SUCTION LINE O.D.	in	3/8	3/8	1/2	5/8	3/4
FACTORY PRECHARGE	ft	25	25	25	25	25
REFRIGERANT CHARGE	OZ	33.5	45.9	56.5	75.0	111
MIN./MAX. LINE LENGTH	ft	10-82	10-82	10-98	10-164	10-164
MAX. HEIGHT DIFFERENCE	ft	33	49	69	98	98
DIMENSIONS & WEIGHT						
INDOOR UNIT						
W X H X D	in	35 7/8 x 7 1/2 x 17 5/8	35 7/8 x 7 1/2 x 17 5/8	46 1/2 x 7 1/2 x 17 5/8	35 3/8 x 10 5/8 x 28 3/8	51 1/8 x 13 3/4 x 31 1/2
NET WEIGHT	lbs	39.7	39.7	49.6	66.1	112.4
SHIPPING WEIGHT	lbs	46.3	46.3	57.3	77.2	132.3
OUTDOOR UNIT			ı			
WXHXD	in	37 x 25 x 16 1/2	37 x 25 x 16 1/2	39 x 17 3/4 x 28 3/4	43 x 36 1/4 x 18 1/8	43 x 36 1/4 x 18 1/8
NET WEIGHT	lbs	75	75	108	155	192
SHIPPING WEIGHT	lbs	85	82	117	166	215
TOTAL NET WEIGHT	lbs	107	108	108	214.5	262.5
TOTAL SHIPPING WEIGHT	lbs	123.5	100	158	245.5	305.4
	105	120.0	121	150	245.5	505.4

Your operating costs will depend on your utility rates and use. The estimated operating cost is based on a electricity cost of \$.13 per kWh.

For more information, visit www.ftc.gov/energy.



MULTI ZONE | HEAT PUMPS

Friedrich multi zone systems utilize wall-mounted, ceiling cassette and concealed ducted models in up to 5 zones

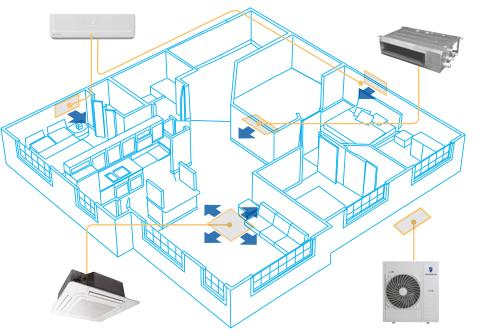
MULTI ZONE SYSTEMS PROVIDE TOTAL INSTALLATION FLEXIBILITY.

Zone cooling and heating provides unmatched customized comfort and energy savings.

Occupants have the ability to set the temperature of each zone to their preferred comfort level*, or turn off units in unoccupied rooms without affecting other zones.

That's the beauty and efficiency of a Friedrich Ductless Multi Zone System.

*Multi zone units cannot heat and cool simultaneously

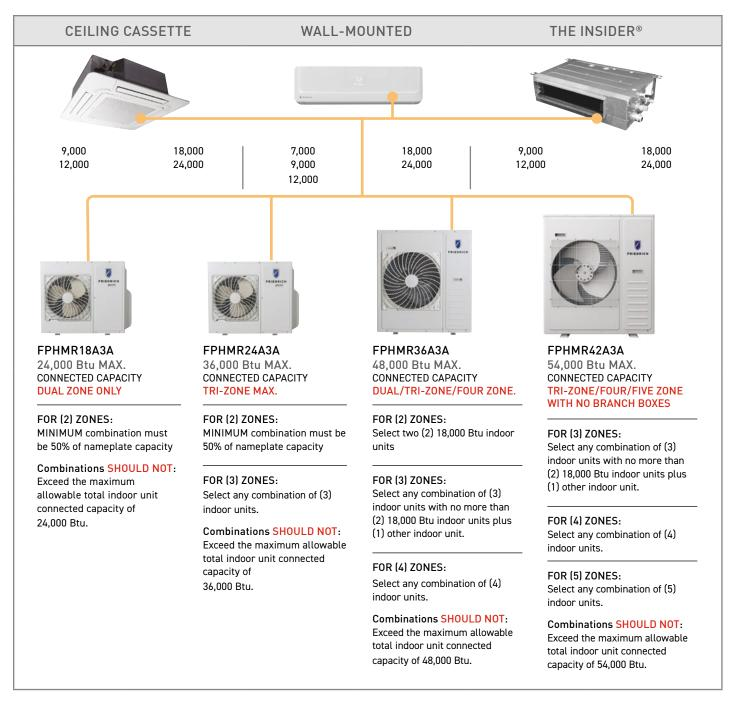


MULTI ZONE CONFIGURATION, AHRI RATINGS

Friedrich Model	AHRI Reference Number	Indoor Type	System Capacity	EER/ EER2	SEER/ SEER2	High Heat 47 °F	HSPF/ HSPF2	Low Heat 17°F
	205150429	Non-ducted Indoor Units	18000	12.5/12.5	22.0/21.0	18000	11.00/9.50	12200
FPHMR18A3A	205150428	Ducted Indoor Units	18000	11.5/11.5	19.0/19.0	18000	9.60/9.40	12200
FFHMILIOASA	205150430	Mixed Ducted and Non-ducted Indoor Units	18000	12.0./12.0	20.5/20.0	18000	10.30/9.45	12200
	204101246	Non-ducted Indoor Units	24000	12.5/12.5	22.0/22.0	24000	11.00/9.05	15400
FPHMR24A3A	204005731	Ducted Indoor Units	24000	12.1/2.1	21.0/21.0	24000	10.00/8.60	15400
FPHMR24A3A	203999079	Mixed Ducted and Non-ducted Indoor Units	24000	12.3/12.3	21.5/21.5	24000	10.50/8.83	15400
	204101247	Non-ducted Indoor Units	32000	12.5/12.5	21.0/21.0	36000	11.00/9.00	23200
FPHMR36A3A	203996910	Ducted Indoor Units	32000	12.0/12.0	19.5/19.5	36000	10.80/8.90	22600
FFHMINJOAJA	203999080	Mixed Ducted and Non-ducted Indoor Units	32000	12.25/12.25	20.25/20.25	36000	10.90/8.95	22600
	205141512	Non-ducted Indoor Units	42000	10.5/10.5	20.0/20.0	42000	10.00/8.95	24000
FPHMR42A3A	205141511	Ducted Indoor Units	41000	10.0/10.0	18.0/18.0	42000	9.50/8.80	24000
	205141513	Mixed Ducted and Non-ducted Indoor Units	41500	10.25/10.25	19.0/19.0	42000	9.75/8.88	24000

MULTI ZONE CONFIGURATIONS

Select a combination of indoor units that does not exceed the maximum connected capacity, and is within the recommended parameters:



WORKSHEET EXAMPLE

MAX.CONDENSER CAPACITY	50% OF NAMEPLATE CAPACITY	ZONE 1 Unit Btu	ZONE 2 Unit Btu	ZONE 3 Unit Btu	ZONE 4 Unit Btu	ZONE 5 Unit Btu
24,000	12,000			DUAL ZO	NE ONLY	
36,000	18,000				TRI-ZONE MAX.	
48,000	24,000					4-ZONE MAX
54,000	27,000					

MULTI ZONE ALLOWABLE CONFIGURATIONS



2 ZONES ONLY



OUTDOOR UNITS

18000 BTU 24000 BTU Max. connected capacity

24000 BTU 36000 BTU Max. connected capacity

36000 BTU 48000 BTU Max. connected capacity

42000 BTU 54000 BTU Max. connected capacity

Select the outdoor unit that is applicable to the number of indoor spaces you want to condition. Mix-and-match flexibility lets you select the type of indoor units best suited to the application. Select from wallmounted, ceiling cassette or concealed ducted heat pumps.

INDOOR UNITS



Wall-mounted



Ceiling cassette



Concealed ducted



2 OR 3 ZONES

FPHMR243A							
ZONE 1	ZONE 2	ZONE 3	TOTAL				
7	7		14				
7	9		16				
7	12		19				
7 7 7 9 9	18		19 25				
9	9 12		18				
9	12		21				
9	18		21 27 33 24 30				
9	24		33				
12	12		24				
12	12 18 18 7 7 7 7 7		30				
18	18		36 21 23 26 32				
7	7	7	21				
7	7	9	23				
7	7	12	26				
7	7 9	18	32				
7	9	9	25 28				
7	9	12	28				
7	9	18	34				
9 12 18 7 7 7 7 7 7 7 7 9 9 9 9 9 9	9 12 12 9	18 12 18 9	34 31 37				
7	12	18	37				
9	9	9	27 30				
9	9 9 12	12 18 12	30				
9	9	18	36				
9	12	12	33				
12	12	12	36				

Floating Air[®] Multi Zone allowable combinations that exceed our 100% ratio.

MODEL	BTU
FPHMW07A3B	7000
FPHFW09A3B	9000
FPHFW12A3B	12000
FPHFW18A3B	18000
FPHFW24A3B	24000

MODEL	BTU
FPHFC09A3B	9000
FPHFC12A3B	12000
FPHFC18A3B	18000
FPHFC24A3B	24000

MODEL	BTU
FPHFD09A3A	9000
FPHFD12A3A	12000
FPHFD18A3A	18000
FPHFD24A3A	24000



2, 3 OR 4 ZONES

ZONE 1ZONE 2ZONE 3ZONE 4TOTAL181836367772177923771226771232772438799257912287924407924317121231712183771224437122443712244371218369992799123091218369924429121233912123612121839912244591824511212184212182454181877777287771233777244518181248771212337772445779347712184477121844	FPHMR3	6434			
18 18 36 7 7 7 21 7 7 9 23 7 7 12 26 7 7 18 32 7 7 24 38 7 9 9 25 7 9 12 28 7 9 12 28 7 9 18 34 7 9 24 40 7 12 18 37 7 12 24 43 7 18 24 49 9 9 9 27 9 9 12 30 9 9 12 30 9 12 18 36 9 12 24 42 9 12 24 44 12 12 24 45 9 12 24 48 12 18 24 51 <			ZONE 2	ZONE (τοται
777217792377122677183277243879925791228791228791228791230712183771224407924407924437122443712244371224437122444999123099123391212339122444992442912123699122444512121844511212181218245118181812777997799121213181418777999991212131314141512169 </td <td></td> <td></td> <td>ZUNE 3</td> <td>ZUNE 4</td> <td></td>			ZUNE 3	ZUNE 4	
7792377122677183277243879925791228791228791228791223792440712123171224437122443718244999936799279912309912339121233912123391212339122442912339121412123691324511212121214131824515114187777993377777771233777999779933777999777977 <td></td> <td></td> <td>7</td> <td></td> <td></td>			7		
7712 26 7718 32 7724 38 799 25 7912 28 7912 28 7912 34 7924 40 71212 31 71224 43 71224 43 71224 43 71224 43 71824 49 9912 30 9912 33 71224 443 9912 33 91212 33 91212 33 91224 445 91824 51 121212 36 121212 36 121212 36 121212 36 121218 442 131818 7			/		
771832772438799257912287912287924407121231712123171212337122443799979999279924424299244245992443369924444591224459122445912244591824511212121213245112121424151618177777777777777777777777777777777777 <td></td> <td></td> <td></td> <td></td> <td></td>					
7724387992579122879183479244071212317121231712244371224437122443712244371224449991230991218369924429121233912183699244291218369924429121233912123391212361212123612121236121212361212144877778394577771818187771218181877712184477121844771218447712184477127 <td></td> <td></td> <td></td> <td></td> <td></td>					
7992579122879183479244071212317122443712244371224437122443712244371224437122444379999999999927991230369924423391224433699244551121212134412121213433977793077799181818181818181818181818199999999999999999999<					
79122879183479244071212317121837712244371224449999991230991230991233991233912123391212339122445918245112121236121212361212244591824511212244812122443131874318187431818743181812487772877799932779977121377993377799771213141477999121213447799141215 </td <td></td> <td></td> <td></td> <td></td> <td></td>					
7918 34 792440712123171218377122443718244999927999279912309924429121836992442912183791224459122445912244591224451212123612121236121212361212134212121443121824541818743181874318189451818124877779930777123377799327799121212333779913141477999121213347799					
7924407121231712183771224437182449999279912309924429121233912123391212339121236121212361212123612122448121824541818743181874318187287772877712337779918417797712337771233777991843184477121235771279912779127991279912771212771212799999999991212<					
71212183771224437182449999279912309918369924429121233912123391212339121233912244591824511212123612121236121212361212244812182454181874318187431818124877779932777123337779184177997799779999991212131414151512169999912121314151691718199121314 <td></td> <td></td> <td></td> <td></td> <td></td>					
7121837712244371824499992799123099123399244291218379924429121839912244591824511212131212123639912244539912244539912244536121236121236121236121236131874339777793077779307779912121314151516171818199991213141516171718199999121314 <td></td> <td></td> <td></td> <td></td> <td></td>					
7 12 24 43 7 18 24 49 9 9 9 27 9 9 12 30 9 9 12 30 9 9 24 42 9 12 18 37 9 12 18 37 9 12 12 33 9 12 24 45 9 12 24 45 9 12 24 45 12 12 12 36 12 12 12 36 12 12 24 48 12 18 24 54 18 18 7 43 18 18 7 7 7 7 7 28 7 7 7 28 7 7 9 9 30 7 7 12 33 7 7			18		
718244999927991230991230991836992442912123391212339122445918245112121236121224481212244812182454181874318189451818124877728777123377799327771233771279932771212387799244771212387799244979912121212121343799141477121212134379914121571612171212184479<					
9991230991230991836992442912123391212339122445918245112121236121212361212123612122448121824541818743181894518181248777287777839777287772445307779932777999327799932779912121314147991213141515161717181912121314141516171718191212 <td></td> <td></td> <td></td> <td></td> <td></td>					
991230991836992442912123391212339122445918245112121236121212361212244812182454121224481218245418187431818945181894518181248877728777930777799307771839777839777839777993277799934779912121344779912121344779914159991213441415161217121848					
9918 36 99244291212339121839912244591824511212123612121236121212361212123612122444121824541818743181894518181248777287777993277712337777993077799327779933397779932779934779934779934799934799912121314141516171819912131415					
992442912123391218399122445918245112121236121212361212244812182454181874318187431818743181874518181248777793077779307777993077799307771233777999327779993277991212121213447799999912121344771412157799999999999999999 </td <td></td> <td></td> <td></td> <td></td> <td></td>					
9121212339121839912244591824511212123612121236121212361212244812182454181874318187431818743181874377728777930777793077712337777993077799307779931839777799932777999121213447799991212134477141215121699917121844799912121344141516 <th< td=""><td>9</td><td></td><td></td><td></td><td>42</td></th<>	9				42
9 12 18 39 9 12 24 45 9 18 24 51 12 12 12 36 12 12 12 12 36 12 12 12 18 42 12 12 24 48 12 18 24 54 18 18 7 43 18 18 7 43 18 18 9 45 18 18 12 48 7 7 7 28 7 7 7 9 30 7 7 7 12 33 7 7 7 9 30 7 7 7 12 33 7 7 7 24 45 7 7 9 9 32 7 7 12 12 38 7 7 9 9 <					
9 12 24 45 9 18 24 51 12 12 12 12 36 12 12 12 18 42 12 12 24 48 12 18 24 54 18 18 7 43 18 18 7 43 18 18 9 45 18 18 9 45 18 18 9 45 18 18 12 48 7 7 7 28 7 7 7 9 30 7 7 7 9 30 7 7 7 9 30 7 7 7 12 33 7 7 7 9 30 7 7 9 9 32 7 7 9 9 32 7 7 9 9 34					
9182451121212361212184212122448121824541818743181874318189451818124877728777930777793077712337777930777123377779930777799307777123377799327779934177121218447712121237799912121344799141479999912121344799914121512169179184519<		12			
12121212361212121842121224481218245418187431818945181894518189451818945181894577728777930777793077712337777993077799307771233397779999912121212337779991212134477141215979999121314147915161718199999912131414151616 <th< td=""><td></td><td>18</td><td></td><td></td><td>51</td></th<>		18			51
12122448121824541818743181894518189451818124877728777930777793077712337777997771235779771212357797712123877127712137712137799347779127999934791212121240797912791212121346/791214121215999999999912121213489912141212151216991212121			12		
12182454181874318189451818124877728777777307771233777712337771233777799307777712337777993277977999327791841779791212387712121844771212184477121279912799127991279121240791279912791212121212134479999999999999999999121212 </td <td></td> <td></td> <td></td> <td></td> <td></td>					
1818743181894518181248777287777777777773077712337777712337777718397777993277127791841779771212387712771218447712123877799993477912799127912124079127912124079127912127993679999999999121212121213489991214121212159912169912	12				
18189451818124877728777287779307777930777123377779977724457797712123577977121238771277121844771277122477121377993479979912799127992479121240791279121279121279936799999936999129912129912129912129912129912129121212912121291212					
181812487772877793077793077712337771233777183977712327799327791841779184177918417792447771212387712123877122450799934799123779912377991240791212407912124079121243791212137999369999369991212999121299912129991212991212429912124591212124591212 <t< td=""><td></td><td></td><td></td><td></td><td>43</td></t<>					43
777728777930777930777123377712337771839777244577993277121235779184177924477712123877121238771224507999347791237799123779912407912124079121240791212437912121279993699993699912399991212999121299912129912124299121212912121245912121245912121248 <td></td> <td></td> <td></td> <td></td> <td></td>					
7 7 9 30 7 7 7 12 33 7 7 7 18 39 7 7 7 18 39 7 7 7 24 45 7 7 9 9 32 7 7 9 9 32 7 7 9 18 41 7 7 9 24 47 7 7 9 24 47 7 7 9 24 47 7 7 12 12 38 7 7 12 18 44 7 7 12 24 50 7 9 9 9 34 33 7 9 9 9 34 34 7 9 9 12 37 37 7 9 9 12 12 40 7 9 12 12					
77712337771839777183977724457799327712123577918417792447771212387712184477122450799934779934779934799123779912377991240791212407912124079121240791212437912121271212123999993699912399991212991212429912124299121245912121248912121248				7	
77718 39 77724457799327712123577918417792447771212387712123877121844771224507999347799347991237799123779912407912124079121240791212407912124379121243799123999993699912399991212991212429912124299121245912121245912121245912121248					
777244577993277121235779184177924477792447771212387712184477122450799934779934799123779912377991240791212407912124079121846791212397991239999936999123999912429912124299121242991212439121212429912124299121242912121245912121245912121248	-				
7799 32 771212 35 77918 41 77924 47 771212 38 771218 44 771224 50 7999 34 771224 50 7999 34 79912 37 79912 37 79912 40 791212 40 791212 40 791212 40 791212 43 791212 43 791212 39 9999 36 9999 36 99912 39 99912 42 991212 42 991212 44 9121212 45 9121212 12 48					
7712123577918417792447771212387712123877121844771224507999347799347991237799123779912407912124079121240791212407912124379121239712121243799936999936999123999121242991212429912124299121245912121245912121245912121248					
779184177924477712123877121844771218447712245079993479912377991237799124079121240791212407912124079121243791212437912123999993699912399991242991212429912124299121245912121245912121245912121248					
779 24 47 77121238771218 44 771224507999347991237799123779924497912124079121240791212437912124379121243712121849999936999123999912429912124299121242991212449121212459121212124591212121851121212121248					
771212387712184477122450799934799934799123779912377991843799244979121240791212407912124379121243712121243712121849999936999123999912459912124299121242991212459121212459121212181212121248					
77121844771224507999347999347991237799123779918437992449791212407912124079121243791212437121218499999369991239999123999121242991212429912124299121245912121245912121245912121248					
771224507999 34 7999 34 79912 37 79918 43 79924 49 791212 40 791212 40 791212 43 791212 43 7121218 49 9999 36 9999 36 99912 39 99912 39 99912 42 991212 42 991212 44 9121212 45 9121212 48					
7999 34 79912 37 79912 37 79918 43 799244979121240791212407912124079121243791212437121212437121212399999369991239999123999912459912124299121245912121245912121248			12		
79912 37 79918 43 79918 43 79924 49 791212 40 791212 40 791212 40 791212 43 7121212 43 7121218 49 9999 36 99912 39 99912 39 99912 45 991212 42 991212 44 9121212 45 9121212 12 45 9121212 12 48					
7991843799244979121240791212407912184679122452712121243712121849999936999123999912399991242991212429912124299121248912121248					
79924497912124079121846791224527121212437121218499993699936999129991299121299121299121299121299121491212189121212912121851212181212121848		9	9	12	3/ /2
791212407912184679122452712121243712121849999936999936999123999912519991212991212429912124299121248912121245912121248	7	7	7	2/	43
7 9 12 18 46 7 9 12 24 52 7 12 12 12 43 7 12 12 18 49 9 9 9 9 36 9 9 9 9 36 9 9 9 12 39 9 9 9 12 39 9 9 9 12 39 9 9 9 12 45 9 9 12 12 42 9 9 12 18 48 9 9 12 18 48 9 9 12 12 45 9 12 12 12 45 9 12 12 18 51 12 12 12 12 48				12	
7 9 12 24 52 7 12 12 12 43 7 12 12 18 49 9 9 9 9 36 9 9 9 9 36 9 9 9 12 39 9 9 9 12 37 9 9 9 12 39 9 9 9 12 39 9 9 9 12 39 9 9 9 12 45 9 9 12 12 42 9 9 12 12 45 9 12 12 12 45 9 12 12 18 51 12 12 12 12 48		7 Q	12	12	
7 12 12 12 12 43 7 12 12 18 49 9 9 9 9 36 9 9 9 9 36 9 9 9 9 36 9 9 9 12 39 9 9 9 12 39 9 9 9 12 39 9 9 9 12 51 9 9 12 12 42 9 9 12 18 48 9 9 12 12 45 9 12 12 12 45 9 12 12 18 51 12 12 12 12 48		9	12	24	52
9 9 9 9 36 9 9 9 12 39 9 9 9 12 39 9 9 9 18 45 9 9 9 24 51 9 9 12 12 42 9 9 12 18 48 9 9 12 24 54 9 9 12 12 45 9 12 12 12 45 9 12 12 18 51 12 12 12 12 48		12	12	12	
9 9 9 9 36 9 9 9 12 39 9 9 9 12 39 9 9 9 18 45 9 9 9 24 51 9 9 12 12 42 9 9 12 18 48 9 9 12 24 54 9 9 12 12 45 9 12 12 12 45 9 12 12 18 51 12 12 12 12 48	7	12	12	18	49
9 9 9 12 39 9 9 9 18 45 9 9 9 24 51 9 9 12 12 42 9 9 12 12 42 9 9 12 18 48 9 9 12 24 54 9 9 12 18 48 9 9 12 12 45 9 12 12 18 51 12 12 12 18 51 12 12 12 12 48		9	9		
9 9 9 18 45 9 9 9 24 51 9 9 12 12 42 9 9 12 18 48 9 9 12 24 54 9 9 12 18 48 9 9 12 24 54 9 12 12 12 45 9 12 12 18 51 12 12 12 12 48			9		
9 9 9 24 51 9 9 12 12 42 9 9 12 18 48 9 9 12 24 54 9 9 12 24 54 9 9 12 12 45 9 12 12 12 45 9 12 12 18 51 12 12 12 12 48		9	9		45
9 9 12 12 42 9 9 12 18 48 9 9 12 24 54 9 12 12 12 45 9 12 12 12 45 9 12 12 18 51 12 12 12 12 48				24	51
9 9 12 24 54 9 12 12 12 45 9 12 12 18 51 12 12 12 12 48			12		
9 9 12 24 54 9 12 12 12 45 9 12 12 18 51 12 12 12 12 48		9	12	18	
9 12 12 12 45 9 12 12 18 51 12 12 12 12 48		9	12	24	54
9 12 12 18 51 12 12 12 12 48		12	12		
12 12 12 12 48	9	12	12	18	
12 12 12 18 54		12	12		
	12	12	12	18	54

MULTI ZONE ALLOWABLE CONFIGURATIONS

FPHMR42A3A									
ZONE 1	ZONE 2	ZONE 3	ZONE 4	ZONE 5	TOTAL				
7	7	7			21				
7	7	9			23				
7	7	12			26				
7	7	18			32				
7	7	24			38				
7	9	9			25				
7	9	12			28				
7	9	18			34				
7	9	24			40				
7	12	12			31				
7	12	18			37				
7	12	24			43				
7	18	18			43				
7	18	24			49				
9	9	9			27				
9	9	12			30				
9	9	18			36				
9	9	24			42				
9	12	12			33				
9	12	18			39				
9	12	24			45				
9	18	18			45				
9	18	24			51				
12	12	12			36				
12	12	18			42				
12	12	24			48				
12	18	18			48				
12	18	24	7		54				
7	7	7	7 9		28				
<u>7</u> 7	7	7			30				
7	7	7	12 18		33 39				
7	7	7	24		45				
7	7	9	9		45 32				
7	7	9	12		35				
7	7	9	18		41				
7	7	9	24		47				
7	7	12	12		38				
7	7	12	18		44				
7	7	12	24		50				
7	7	18	24		56				
7	9	9	9		34				
7	9	9	12		37				
7	9	9	18		43				
7	9	9	24		49				
7	9		12		40				
7	9	12 12	18		46				
7	9	12	24		52				
7	9	18	24		58				
7	12	12	12		43				
7	12	12	18		49				
7	12	12	24		55				
7	12	18	24		61				
9	9	9	9		36				
9	9	9	12		39				
9	9	9	18		45				
9	9	9	24		51				
9	9	12	12		42				
9	9	12 12	18		48				
9	9	12	24		54				
9	9	18	24		60				
9	12	12	12		45				
9	12	12	18		51				
9	12	12	24		57				
9	12 12	18	24		63				
12	12	12	12		48				
12	12	12	18		54				

FPHMR	FPHMR42A3A								
ZONE 1	ZONE 2	ZONE 3	ZONE 4	ZONE 5	TOTAL				
7	7	7	7	7	35				
7	7	7	7	9	37				
7	7	7	7	12	40				
7	7	7	7	18	46				
7	7	7	7	24	52				
7	7	7	9	9	39				
7	7	7	9	12	42				
7	7	7	9	18	48				
7	7	7	9	24	54				
7	7	7	12	12	45				
7	7	7	12	18	51				
7	7	9	9	9	41				
7	7	9	9	12	44				
7	7	9	9	18	50				
7	7	9	12	12	47				
7	7	12	12	12	50				
7	9	9	9	9	43				
7	9	9	9	12	46				
7	9	9	9	18	52				
7	9	9	12	12	49				
7	9	12	12	12	52				
9	9	9	9	9	45				
9	9	9	9	12	48				
9	9	9	9	18	54				
9	9	9	12	12	51				
9	9	12	12	12	54				



3, 4 OR 5 ZONES

MULTI ZONE | WALL-MOUNTED HEAT PUMPS

The contractor's line with features that make installation and service faster and easier. Exceptional efficiency and dependable performance.

FastPro® DESIGN



Built-in Wi-Fi for control anytime, anywhere

- ✓ Easy to use FriedrichGo[™] app
- Create customizable, 7-day schedules
- Control with smartphone
- Compatible with Amazon Alexa and Google Home



WIRELESS REMOTE WITH THE ABILITY TO CHANGE TO A COOL-ONLY REMOTE



Features for comfort and convenience

- Precision Inverter[®] technology (variable speed compressor)
- Fast Pro[®] design for the fastest access for maintenance of any wallmounted ductless system
- Soft start compressor
- BLDC motor
- Auto Clean indoor coil
- Cooling/Heating/Fan/Auto mode
- Surge Cool/Heat
- Natural air flow
- Ultra quiet operation
- Sleep mode
- Auto restart
- Auto changeover
- ✓ 24-hour on/off timer
- ENERGY STAR[®] qualified model
- Hidden display (only visible during operation)

Operates in extreme conditions

- Low ambient operation down to 14°F (Cooling mode)
- Low ambient operation down to -13°F (Heating mode)
- Low temperature compressor startup protection



FPHMR18A3A , FPHMR24A3A

FPHMR36A3A

AMBIENT ATION -13°F



FPHMR42A3A









MULTI ZONE | CEILING CASSETTE HEAT PUMPS

Compact cassette units install in a drop ceiling and mount flush to the ceiling for a clean look and efficient installation.



Built-in Wi-Fi for control anytime, anywhere

- ✓ Easy to use FriedrichGo[™] app
- Create customizable, 7-day schedules
- Control with smartphone
- Compatible with Amazon Alexa and Google Home



WIRELESS REMOTE WITH THE ABILITY TO CHANGE TO A COOL-ONLY REMOTE

Features for comfort and convenience

- 24-hour on/off timer
- Precision Inverter[®] technology (variable speed compressor)
- BLDC motor
- Soft start compressor
- Natural air flow
- 4-way cooling
- Surge Cool/Heat
- Cooling/Heating/Fan mode
- Dry mode
- Sleep mode
- Independent vane control
- 3 fan speeds
- Ultra-quiet turbo fan
- Evaporator frost control
- Auto restart
- Auto changeover
- DiamonBlue Advanced Corrosion Protection[°]
- Clean, modern look
- Flexible installation
- ENERGY STAR[®] qualified models
- Precise air distribution



FPHMR18A3A , FPHMR24A3A







FPHMR42A3A



Operates in extreme conditions

- Built-in low ambient standard, down to 14°F (Cooling mode)
- Low ambient operation down to -13°F (Heating mode)
- Low temperature compressor startup protection

NOTE:

Cassette grilles are sold separately. See accessories page.







MULTI ZONE | THE INSIDER® CONCEALED DUCTED HEAT PUMPS

Indoor unit installs in the ceiling or furr down for unobtrusive installation. Conditioned or non-conditioned air can be added to ducting to allow fresh air into the conditioned space whenever required.

Features

- Precision Inverter[®] technology (variable speed compressor)
- Soft start compressor
- BLDC motor
- Cooling/Heating/Fan mode
- Dry mode
- 3 fan speeds
- Auto restart
- Auto changeover
- DiamonBlue Advanced Corrosion Protection[®]
- \cdot Control lock function on controller
- External Static Pressure Range (ESP)
 - 9K/12K/18K (0-.40) WC
 - 24K (0-.40) WC

Operates in extreme conditions

- Built-in low ambient standard, down to 14°F (Cooling mode)
- Low ambient operation down to -13°F (Heating mode)
- Low temperature compressor startup protection







WIRED WALL CONTROLLER



FPHMR18A3A, FPHMR24A3A



FPHMR36A3A



FPHMR42A3A







FLOATING AIR® PRO MULTI ZONE WALL-MOUNTED HEAT PUMPS

PERFORMANCE RATINGS		Multi Zone Wall-Mounted - Heat Pumps					
		7k	9k	12k	18k	24k	
INDOOR MODEL		FPHMW07A3B	FPHFW09A3B	FPHFW12A3B	FPHFW18A3B	FPHFW24A3B	
SPECIFICATIONS							
CAPACITY COOLING (RATED)	Btu	7000	9000	12000	18000	24000	
CAPACITY HEATING (RATED)	Btu	8500	9500	13000	19000	24200	
MOISTURE REMOVAL	Pts/h	2.5	2.5	3.2	4.2	5.3	
AIRFLOW	CFM	424/382/323/247	424/382/323/247	424/382/323/247	618/565/482/382	735/665/559/441	
SOUND RATING (HIGH/MED/LOW)	dB-A	38/32/29	38/32/29	39/32/29	45/41/37	48/45/40	
ELECTRICAL DATA							
POWER SOURCE	V-Hz-Phase	230/208~60-1	230/208~60-1	230/208~60-1	230/208~60-1	230/208~60-1	
REFRIGERATION SYSTEM							
CONNECTIONS		Flare	Flare	Flare	Flare	Flare	
LIQUID LINE O.D.	in	1/4	1/4	1/4	1/4	3/8	
SUCTION LINE 0.D.	in	3/8	3/8	³ /8	1/2	5/ ₈	
DIMENSIONS & WEIGHT							
W x H x D	in		37 ³ /8"x 10 ³ /4"x 8 ¹ /8"		48"x 12 ⁵ /8"x 9 ¹ /4"	48"x 12 ⁵ /8"x 9 ¹ /4"	
NET WEIGHT	lbs	18.7	18.7	18.7	32	32	
SHIPPING WEIGHT	lbs	24.3	24.3	24.3	37.5	37.5	

PERFORMANCE RATINGS		Multi Outdoor				
		18k	24k	36k	42K	
OUTDOOR MODEL		FPHMR18A3A	FPHMR24A3A	FPHMR36A3A	FPHMR42A3A	
SPECIFICATIONS						
POWER SOURCE		208~230/60/1	208~230/60/1	208~230/60/1	208~230/60/1	
EST. YEARLY OPERATING COST	\$	\$90	\$172	\$259	\$277	
RUNNING CURRENT COOLING RATED	А	6.5	8.7	11	17.5	
RUNNING CURRENT HEATING RATED	А	7.3	8.7	13	17	
POWER INPUT COOLING MIN RATED - MAX.	W	1440 (510~2610)	1920 (420~2640)	2520 (700~5000)	4020 (700~5000)	
POWER INPUT HEATING MIN. – RATED – MAX.	W	1530 (450~3510)	1920 (420~4020)	3060 (600~6000)	3870 (600~6000)	
POWER AND COMMUNICATION CABLE	No. x AWG	4 x 14AWG	4 x 14AWG	4 x 14AWG	4 x 14AWG	
DIMENSIONS W x H x D	in	33 ⁷ /8 x 26 ³ /8 x 12 ¹ /4	37 ³ /8 x 33 x 13 ³ /8	37 ³ /8 x 41 ³ /8 x 13 ³ /8	37 ³ /8 x 41 ³ /8 x 13 ³ /8	
NET WEIGHT	lbs	108	159	186	196	
SHIPPING WEIGHT	lbs	119	170	216	225	
REFRIGERATION SYSTEM						
REFRIGERANT		R410A	R410A	R410A	R410A	
FACTORY PRECHARGE	ΟZ	63	81	106	120	
FACTORY PRECHARGE	ft	50	75	100	125	
LIQUID LINE O.D.	in	1/4	1/4	1/4	1/4	
SUCTION LINE O.D.	in	3/8	3/8	3/8	3/8	
MIN./MAX. LINE LENGTH (EACH)	ft	25/82	25/66	25/66	25/66	
LINE LENGTH (TOTAL)	ft	164	197	197	262	
MAX. HEIGHT DIFFERENCE	ft	49	49	49	49	
SOUND PRESSURE LEVEL COOLING	dB	55	59	59	59	
SOUND PRESSURE LEVEL HEATING	А	55	59	59	59	
OPERATING RANGE COOLING	°F DB	14~115	14~115	14~115	14~115	
OPERATING RANGE HEATING	°F WB	-13~75	-13~75	-13~75	4-75	
MINIMUM AMPACITY	А	21A	25A	32A	35A	
MAX. TD FUSE/BREAKER	А	30A	30A	50A	50A	

Your operating costs will depend on your utility rates and use. The estimated operating cost is based on a electricity cost of \$.13 per kWh.

For more information, visit www.ftc.gov/energy.



FLOATING AIR® PRO MULTI ZONE CASSETTE HEAT PUMPS

PERFORMANCE RATINGS		Multi Zone - Cassette - Heat Pumps			
		9k	12k	18k	24k
INDOOR MODEL		FPHFC09A3B	FPHFC12A3B	FPHFC18A3B	FPHFC24A3B
SPECIFICATIONS	1			l	
CAPACITY COOLING (RATED)	Btu	9000	12000	18000	24000
CAPACITY HEATING (RATED)	Btu	10200	13500	20400	27000
MOISTURE REMOVAL	Pts/h	1.9	2.5	3.2	5.0
AIRFLOW (HIGH)	CFM	306	471	559	1100
SOUND RATING (MAXMIN.)	dB-A	40/28	40/28	40/28	40/28
ELECTRICAL DATA					
POWER SOURCE	V-Hz-Phase	230/208-60-1	230/208-60-1	230/208-60-1	230/208-60-1
POWER AND COMMUNICATION CABLE	No. x AWG	4 x 14AWG	4 x 14AWG	4 x 14AWG	4 x 14AWG
REFRIGERATION SYSTEM					
CONNECTIONS		Flare	Flare	Flare	Flare
LIQUID LINE O.D.	in	1/4	1/4	1/4	3/8
SUCTION LINE O.D.	in	³ /8	3/8	1/2	⁵ /8
DIMENSIONS & WEIGHT					
WXHXD	in	22 ¹ / ₂ x	8 ¹ /2 x 22	33 x 9	³ / ₄ x 33
NET WEIGHT	lbs	31.9	34	61.8	59.5
SHIPPING WEIGHT	lbs	38.5	40.7	81.6	79.5
PACKAGE DIMENSIONS W X H X D	in	28 ³ /4 x 1	1 ¹ / ₂ x 26	39 ¹ /4 x 37 x 14	39 1/4 x 37 x 14 1/2

PERFORMANCE RATINGS		Multi Outdoor				
		18k	24k	36k	42K	
OUTDOOR MODEL		FPHMR18A3A	FPHMR24A3A	FPHMR36A3A	FPHMR42A3A	
SPECIFICATIONS				<u> </u>		
POWER SOURCE		208~230/60/1	208~230/60/1	208~230/60/1	208~230/60/1	
EST. YEARLY OPERATING COST	\$	\$90	\$172	\$259	\$277	
RUNNING CURRENT COOLING RATED	А	6.5	8.7	11	17.5	
RUNNING CURRENT HEATING RATED	А	7.3	8.7	13	17	
POWER INPUT COOLING MIN RATED - MAX.	W	1440 (510~2610)	1920 (420~2640)	2520 (700~5000)	4020 (700~5000)	
POWER INPUT HEATING MIN. – RATED – MAX.	W	1530 (450~3510)	1920 (420~4020)	3060 (600~6000)	3870 (600~6000)	
POWER AND COMMUNICATION CABLE	No. x AWG	4 x 14AWG	4 x 14AWG	4 x 14AWG	4 x 14AWG	
DIMENSIONS W x H x D	in	33 ⁷ /8 x 26 ³ /8 x 12 ¹ /4	37 ³ /8 x 33 x 13 ³ /8	37 ³ /8 x 41 ³ /8 x 13 ³ /8	37 ³ /8 x 41 ³ /8 x 13 ³ /8	
NET WEIGHT	lbs	108	159	186	196	
SHIPPING WEIGHT	lbs	119	170	216	225	
REFRIGERATION SYSTEM						
REFRIGERANT		R410A	R410A	R410A	R410A	
FACTORY PRECHARGE	ΟZ	63	81	106	120	
FACTORY PRECHARGE	ft	50	75	100	125	
LIQUID LINE O.D.	in	1/4	1/4	1/4	1/4	
SUCTION LINE O.D.	in	3/8	³ /8	3/8	3/8	
MIN./MAX. LINE LENGTH (EACH)	ft	25/82	25/66	25/66	25/66	
LINE LENGTH (TOTAL)	ft	164	197	197	262	
MAX. HEIGHT DIFFERENCE	ft	49	49	49	49	
SOUND PRESSURE LEVEL COOLING	dB	55	59	59	59	
SOUND PRESSURE LEVEL HEATING	А	55	59	59	59	
OPERATING RANGE COOLING	°F DB	14~115	14~115	14~115	14~115	
OPERATING RANGE HEATING	°F WB	-13~75	-13~75	-13~75	4-75	
MINIMUM AMPACITY	А	21A	25A	32A	35A	
MAX. TD FUSE/BREAKER	А	30A	30A	50A	50A	

Your operating costs will depend on your utility rates and use. The estimated operating cost is based on a electricity cost of \$.13 per kWh. For more information, visit www.ftc.gov/energy.

Models require grille. Sold separately.



DUCTLESS SPECIFICATIONS

FLOATING AIR[®] PRO THE INSIDER[®] MULTI ZONE CONCEALED DUCTED HEAT PUMPS

PERFORMANCE RATINGS		Multi Zone - The Insider [®] Concealed Ducted - Heat Pumps				
		9k	12k	18k	24k	
INDOOR MODEL		FPHFD09A3A	FPHFD12A3A	FPHFD18A3A	FPHFD24A3A	
SPECIFICATIONS						
CAPACITY COOLING (RATED)	Btu	9000	12000	18000	24000	
CAPACITY HEATING (RATED)	Btu	9000	12000	18000	24000	
MOISTURE REMOVAL	Pts/h	2.0	3.0	5.0	5.1	
AIRFLOW	CFM	235/285/309	235/285/338	370/440/529	501/574/647	
SOUND RATING (MAXMIN.)	dB-A	29/27/26	36/33/30	38/35/33	38/36/34	
ELECTRICAL DATA						
POWER SOURCE	V-Hz-Phase	230/208-60-1	230/208-60-1	230/208-60-1	230/208-60-1	
POWER AND COMMUNICATION CABLE	No. x AWG	4 x 14AWG	4 x 14AWG	4 x 14AWG	4 x 14AWG	
REFRIGERATION SYSTEM						
CONNECTIONS		Flare	Flare	Flare	Flare	
LIQUID LINE O.D.	in	1/4	1/4	1/4	3/8	
SUCTION LINE O.D.	in	3/8	3/8	1/2	5/8	
DIMENSIONS & WEIGHT						
WXHXD	in	35 7/8 x 7	1/2 x 17 5/8	48 7/16 x 7 1/2 x 17 5/8	39 x 10 5/8 x 30	
NET WEIGHT	lbs	39.7	39.7	49.6	70.5	
SHIPPING WEIGHT	lbs	46.3	47.4	56.2	81.6	

PERFORMANCE RATINGS		Multi Outdoor					
		18k	24k	36k	42K		
OUTDOOR MODEL		FPHMR18A3A	FPHMR24A3A	FPHMR36A3A	FPHMR42A3A		
SPECIFICATIONS							
POWER SOURCE		208~230/60/1	208~230/60/1	208~230/60/1	208~230/60/1		
EST. YEARLY OPERATING COST	\$	\$90	\$172	\$259	\$277		
RUNNING CURRENT COOLING RATED	А	6.5	8.7	11	17.5		
RUNNING CURRENT HEATING RATED	А	7.3	8.7	13	17		
POWER INPUT COOLING MIN RATED - MAX.	W	1440 (510~2610)	1920 (420~2640)	2520 (700~5000)	4020 (700~5000)		
POWER INPUT HEATING MIN. – RATED – MAX.	W	1530 (450~3510)	1920 (420~4020)	3060 (600~6000)	3870 (600~6000)		
POWER AND COMMUNICATION CABLE	No. x AWG	4 x 14AWG	4 x 14AWG	4 x 14AWG	4 x 14AWG		
DIMENSIONS W x H x D	in	33 ⁷ /8 x 26 ³ /8 x 12 ¹ /4	37 ³ /8 x 33 x 13 ³ /8	37 ³ /8 x 41 ³ /8 x 13 ³ /8	37 ³ /8 x 41 ³ /8 x 13 ³ /8		
NET WEIGHT	lbs	108	159	186	196		
SHIPPING WEIGHT	lbs	119	170	216	225		
REFRIGERATION SYSTEM							
REFRIGERANT		R410A	R410A	R410A	R410A		
FACTORY PRECHARGE	OZ	63	81	106	120		
FACTORY PRECHARGE	ft	50	75	100	125		
LIQUID LINE O.D.	in	1/4	1/4	1/4	1/4		
SUCTION LINE O.D.	in	3/8	3/8	3/8	3/8		
MIN./MAX. LINE LENGTH (EACH)	ft	25/82	25/66	25/66	25/66		
LINE LENGTH (TOTAL)	ft	164	197	197	262		
MAX. HEIGHT DIFFERENCE	ft	49	49	49	49		
SOUND PRESSURE LEVEL COOLING	dB	55	59	59	59		
SOUND PRESSURE LEVEL HEATING	А	55	59	59	59		
OPERATING RANGE COOLING	°F DB	14~115	14~115	14~115	14~115		
OPERATING RANGE HEATING	°F WB	-13~75	-13~75	-13~75	4-75		
MINIMUM AMPACITY	А	21A	25A	32A	35A		
MAX. TD FUSE/BREAKER	А	30A	30A	50A	50A		

Your operating costs will depend on your utility rates and use. The estimated operating cost is based on a electricity cost of \$.13 per kWh. For more information, visit www.ftc.gov/energy.



SELECT SERIES

SINGLE ZONE | WALL-MOUNTED HEAT PUMPS

Excellent efficiency and outstanding quality make Floating Air[®] Select a truly exceptional value line



Features

- Inverter technology is more energy efficient and can self-adjust capacity to match cooling needs
- Multiple operating modes including: auto, cool, dry, fan only and heat
- TURBO mode operates the unit at maximum performance to quickly bring the room to set temperature
- 4 fan speeds heating or cooling: high, medium, low, "quiet", plus auto-fan
- Continuous 'Air Sweep' up & down
- LCD remote
- ✓ 24-hour timer and sleep timer
- Soft start compressor
- BLDC motor
- Indoor unit will briefly display set or room temperature
- Auto-restart after power interruptions
- Auto-shut flaps close when unit is off for a sleek appearance
- Washable air filters
- 115V/230V models will provide cooling in outdoor temperatures down to 0°F



FreshAire IAQ READY





WIRELESS

REMOTE CONTROL

DUCTLESS SPECIFICATIONS

FLOATING AIR® SELECT SINGLE ZONE WALL-MOUNTED HEAT PUMPS

PERFORMANCE RATINGS		115 vol	t models		230/208 volt mode	els
SYSTEM MODEL NO.		FSHW091	FSHW121	FSHW183	FSHW243	FSHW363
INDOOR MODEL		FSHSW09A1A	FSHSW12A1A	FSHSW18A3A	FSHSW24A3A	FSHSW36A3A
OUTDOOR MODEL		FSHSR09A1A	FSHSR12A1A	FSHSR18A3A	FSHSR24A3A	FSHSR36A3A
SPECIFICATIONS						
CAPACITY COOLING (RATED)	Btu	9000	12000	18000	24000	36000
CAPACITY COOLING MIN - MAX	Btu	3100-9600	3100-12500	3412-20472	8600-24000	7404-35997
CAPACITY HEATING (RATED) @ 47°F	Btu	9500	13000	19800	24000	34600
CAPACITY HEATING (RATED) @ 17°F	Btu	6800	7100	12800	14600	20200
CAPACITY HEATING MIN - MAX	Btu	3100-12000	3412-15013	3412-21837	8600-26000	14979-35997
SENSIBLE HEAT RATIO		0.79	0.73	0.77	0.77	0.75
HSPF		9.0	9.0	9.0	10.0	9.0
HSPF2		8.3	8.0	7.5	8.5	7.5
SEER		18.0	18.0	18.0	18.0	18.0
SEER2		17.0	17.5	17.0	18.0	18.0
EER		9.55	10.05	9.89	10.95	8.2
MOISTURE REMOVAL	Pts/h	1.69	2.96	3.8	4.23	7.4
AIRFLOW (HIGH/MED/LOW/QUIET)	CFM	318/288/241/171	400/318/241/194	500/441/383/294	588/441/306/206	883/765/647/559
SOUND RATING - INDOOR (HIGH/MED/LOW/QUIET)	dB-A	43/38/34/28	43/39/35/29	47/44/41/35	49/46/42/36	54/49/44/37
SOUND RATING - OUTDOOR	dB-A	52	53	57	58	65
OPERATING RANGE (HEATING)	°F	-4-75	-4-75	-13-75	-13-75	-4-75
OPERATING RANGE (COOLING)	°F	0-115	0-115	0-115	0-115	0-115
EST. YEARLY OPERATING COST	U.S.\$	\$67	\$113	\$146	\$198	\$368
ELECTRICAL DATA				, , , , , , , , , , , , , , , , , , , ,		
POWER SOURCE	V-Hz-Phase	115-60-1	115-60-1	230/208-60-1	230/208-60-1	230/208-60-1
MIN. AMPACITY	A	17	20	16	16	24
COOLING WATTS	W	900	1194	1820	2010	4100
COOLING AMPS	A	10.87	13.0	8.1	17.0	10.87
HEATING WATTS	W	870	1250	2090	2130	3800
HEATING AMPS	A	10.36	13.5	8.5	9.45	16.5
MAX. TD FUSE/ BREAKER	A	25	30	25	25	40
REFRIGERATION SYSTEM						
REFRIGERANT		R410A	R410A	R410A	R410A	R410A
COMPRESSOR TYPE		Inverter	Inverter	Inverter	Inverter	Inverter
CONNECTIONS		Flare	Flare	Flare	Flare	Flare
LIQUID LINE O.D.	in	1/4"	1/4"	1/4"	1/4"	1/4"
SUCTION LINE O.D.	in	3/8"	3/8"	1/2"	5/8"	5/8"
REFRIGERANT CHARGE	oz.	24.7	31.8	45.68	56.4	91.71
FACTORY PRECHARGE	ft	25	25	25	25	25
MIN. / MAX. LINE LENGTH	ft	7/66	7/98	10/100	10/100	15/98
MAX. HEIGHT DIFFERENCE	ft	32.8	49.2	65.0	65.6	32.8
DIMENSIONS & WEIGHT		1		,		1
INDOOR UNIT						
W×H×D	in	31 ¹ /8 x 10 ⁷ /8 x 8	31 ¹ /8 x 11 ³ /8 x 8	38 x 11 ⁷ /8 x 9	42 ¹ /2x12 ⁷ /8x10	53 ¹ /8 x 12 ⁷ /8 x 10
NET WEIGHT	lbs	20.9	23.2	30.9	37.5	42.0
SHIPPING WEIGHT	lbs	25.4	27.6	37.5	45.2	51.8
OUTDOOR UNIT		1	1			1
WxHxD	in	33 ¹ /2 x 21	¹ /4 x 12 ⁵ /8	37 ⁵ /8 x 2	27 ⁵ /8 x 15 ⁵ /8	38 ⁵ /8x31 ¹ /8x16 ⁷ /
NET WEIGHT	lbs	62.8	67.3	97.0	103.6	161
SHIPPING WEIGHT	lbs	68.4	72.8	106.9	113.5	171.9
TOTAL NET WEIGHT	lbs	83.7	90.5	127.9	141.1	203
TOTAL SHIPPING WEIGHT	lbs	93.8	100.4	144.4	158.7	223.7

Your operating costs will depend on your utility rates and use. The estimated operating cost is based on a electricity cost of \$.13 per kWh. For more information, visit www.ftc.gov/energy.



REFRIGERATION LINE SETS (REQUIRED) OUTSIDE DIMENSIONS

....

Floating Air® Pro Wal	ll-mounted				
SYSTEM MODEL	Liquid	Suction	Lineset Kit	Lineset Kit	
FPHW091A	1/4	3/8	T32150 - 15'	T32350 - 35'	
FPHW121A	1/4	3/8	T32150 - 15'	T32350 - 35'	
FPHW093A	1/4	3/8	T32150 - 15'	T32350 - 35'	
PFHW123A	1/4	3/8	T32150 - 15'	T32350 - 35'	
FPHW183A	1/4	1/2	T42150 - 15'	T42250 - 25'	
FPHW243A	3/8	5/8	T53250 - 25'	T53350 - 35'	
FPHW363B	3/8	5/8	T53250 - 25'	T53350 - 35'	
Floating Air® Pro Mul	ti Zone Outdo	or			
FPHMR18A3A	1/4	3/8	T32150 - 15'	T32350 - 35'	
FPHMR24A3A	1/4	3/8	T32150 - 15'	T32350 - 35'	
FPHMR36A3A	1/4	3/8	T32150 - 15'	T32350 - 35'	
FPHMR42A3A	1/4	3/8	T32150 - 15'	T32350 - 35'	
Floating Air® Premie	r Wall-mount	ed			
FRHW093A	1/4	3/8	T32150 - 15'	T32350 - 35'	
FRHW123A	1/4	3/8	T32150 - 15'	T32350 - 35'	
Floating Air® Select W	all-mounted				
FSHW091	1/4	3/8	T32150 - 15'	T32350 - 35'	
FSHW121	1/4	3/8	T32150 - 15'	T32350 - 35'	
FSHW183	1/4	1/2	T32150 - 15'	T32350 - 35'	
FSHW243	1/4	5/8	T42150 - 15'	T32350 - 35'	
FSHW363	1/4	5/8	T52250 - 25'	T32350 - 35'	
Floating Air® Pro Cas	sette Single Z	one			
FPHC093A	1/4	3/8	T32150 - 15'	T32350 - 35'	
FPHC123A	1/4	3/8	T32150 - 15'	T32350 - 35'	
FPHC183A	1/4	1/2	T42150 - 15'	T42250 - 25'	
FPHC243A	3/8	5/8	T53250 - 25'	T53350 - 35'	
FPHC363A	3/8	3/4	T63350 - 50'		
Floating Air® Pro The	Insider [®] Sing	le Zone Co	ncealed Ducted		
FPHD093	1/4	3/8	T32150 - 15'	T32350 - 35'	
FPHD123	1/4	3/8	T32150 - 15'	T32350 - 35'	
FPHD183	1/4	1/2	T32150 - 15'	T42250 - 25'	
FPHD243	3/8	5/8	T53250 - 25'	T53350 - 35'	
FPHD363	3/8	3/4	Т633	350 - 50'	

REFRIGERATION LINE SETS MIN./MAX. LENGTHS

SYSTEM MODEL	Min. (ft.)	Max. Each/ Total (ft.)
FPHW091A	10	50
FPHW121A	10	50
FPHW093A	10	50
PFHW123A	10	50
FPHW183A	10	66
FPHW243A	10	66
FPHW363B	10	66
Floating Air® Pro Cei	iling Cassette	
FPHC093A	25	82
FPHC123A	25	82
FPHC183A	25	82
FPHC243A	25	164
FPHC363A	25	164
Floating Air® Pro The	e Insider® Concea	aled Ducted
FPHD093	25	82
FPHD123	25	82
FPHD183	25	82
FPHD243	25	164
FPHD363	25	164
Floating Air® Pro Ou	tdoor	
FPHMR18A3A	25	82/164
FPHMR24A3A	25	66/197
FPHMR36A3A	25	66/246
FPHMR42A3A	25	66/246
Floating Air® Premie	r	
FRHW093A	10	66
FRHW123A	10	66
Floating Air® Select	i i i i i i i i i i i i i i i i i i i	
FSHW091	10	66
FSHW121	10	66
FSHW183	10	82
FSHW243	10	82
FSHW363	15	98

TORQUE WRENCH SETTINGS

Outside Diameter		Torque		
mm	inch	ft-lbs.	N∙m	
6.35	1/4	13 - 18	17.6 - 24.5	
9.52	³ /8	25 - 30	33.3 - 41.2	
12.7	1/2	40 - 47	53.9 - 64.7	
15.88	5/8	45 - 59	61.7 - 80.4	

CEILING CASSETTE GRILLES

(REQUIRED)

Decorative Grille		
FPCG0912	FPCG182436	
Fits FPHFC09A3B FPHFC12A3B	Fits FPHFC18A3B FPHFC24A3B FPHFC36A3B	



WALL CONTROLLERS (OPTIONAL)



FPWC1- Optional wired wall controller for Floating Air Premier single zone, and Floating Air[®] Pro, single and multi zone models. Does not work with FPHSW36A3C at this time. Please check with your Friedrich representative for options.

FSWC1- Optional wired wall controller for Floating Air[®] Select single zone models.

DSSXEMWRT3- Optional wireless energy management thermostat with occupancy sensor. For Floating Air[®] Pro, single and multi zone models.

WIRELESS REMOTE ACCESSORY FOR FLOATING AIR[®] SELECT MODELS (OPTIONAL)

DFACC- LCD remote for cooling only operation of all Floating Air[®] Select heat pumps.



DFACC

FreshAire[®] IAQ READY

Friedrich FreshAire® IAQ

Proven solutions that improve the health and quality of indoor air, and ease customer concerns about the air they breathe. Easy-to-install FreshAire® IAQ accessories improve the health and quality of indoor air.

AIR PURIFICATION

FreshAire® Purifier APWM1

FreshAire® Purifier by iWave® features needlepoint bi-polar ionization to address any mold, bacteria, virus, allergens, and VOC's that may be in your air stream to ensure delivery of healthy, clean, purified air. Optional accessory for all Friedrich wall-mounted ductless models.

ULTRAVIOLET LED

Friedrich UV UVL1

Germicidal UV light kits have been tested and certified for use on Friedrich products. The UV kit can be installed on the indoor coil and is designed to disinfect surfaces and the air as it cir culates through the ventilation system. UV light can kill airborne bacteria, viruses, mold, reduce maintenance costs and extend the life of an HVAC system. Optional accessory for all Friedrich wall-mounted ductless models.





